Easy Peasy All-in-One Homeschool

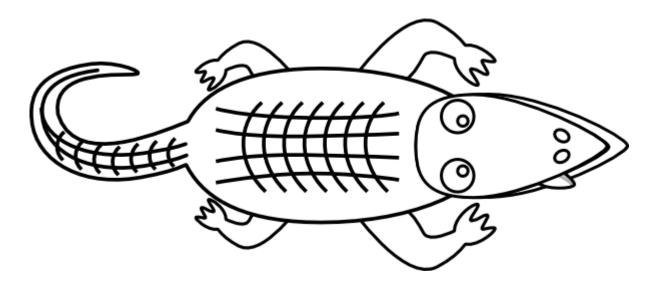
EP Preschool Printables

B & W Edition



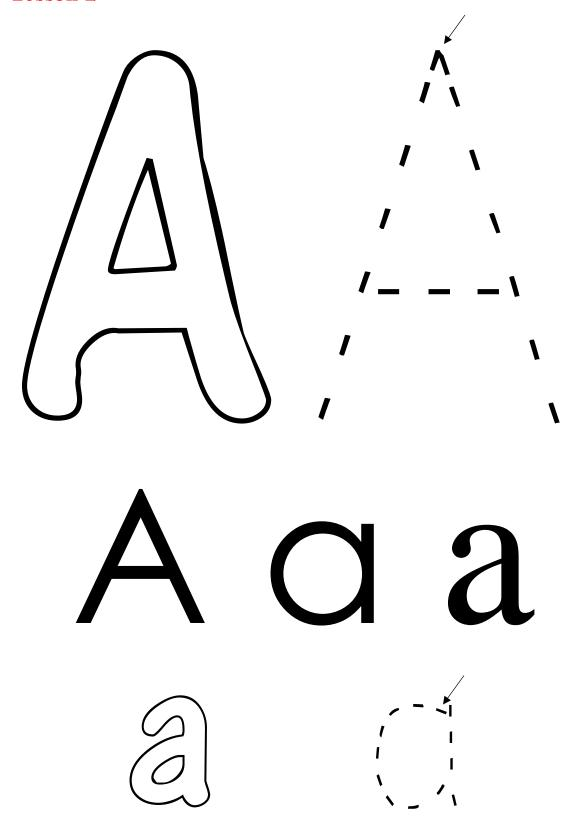
Copyright 2020 Lee Giles All Rights Reserved ISBN-13: 9798670976268

SITE VERSION FOR PRINTING




Aaa

April the Alligator





Lesson 3

Cut out the alligator pieces in chunks and glue them onto a separate piece of paper. You can hold the paper up over your face and be the alligator's voice saying, "Aaaa!"




EP Preschool Printables Lesson 4





BO

Betty the Bee







B b Find the letters.




Black Bears live in forests and can climb trees. Black bears aren't always black. They can be brown, too. They like to eat berries and fish.


EP Preschool Printables **Lesson 10**

Cut out this bee. Trace your hands on a separate piece of paper and cut them out. Attach them to this bee as its wings. You can pretend it's a tired bee saying, "Buh, buh, buh." You could use it to act out the story.











Lesson 13

Cut out these four cats. Cut out each box and glue them back to back. Cut each one down the middle: one top down to the top of its nose and one from the bottom up to the top of its nose. Line up the slits with the papers perpendicular and slide them together to make a 3D cat.




Lesson 13

Cut out these four cats. Cut out each box and glue them back to back. Cut each one down the middle: one top down to the top of its nose and one from the bottom up to the top of its nose. Line up the slits with the papers perpendicular and slide them together to make a 3D cat.

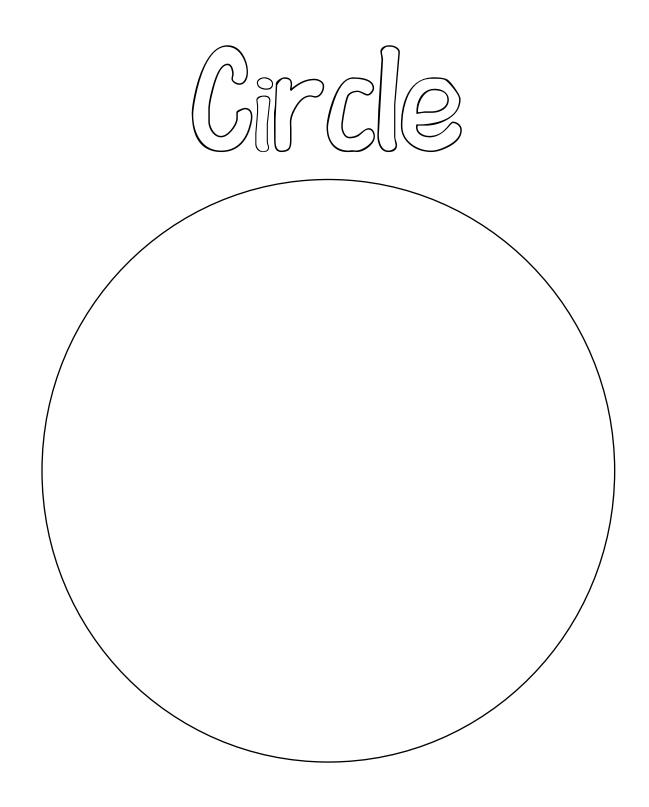


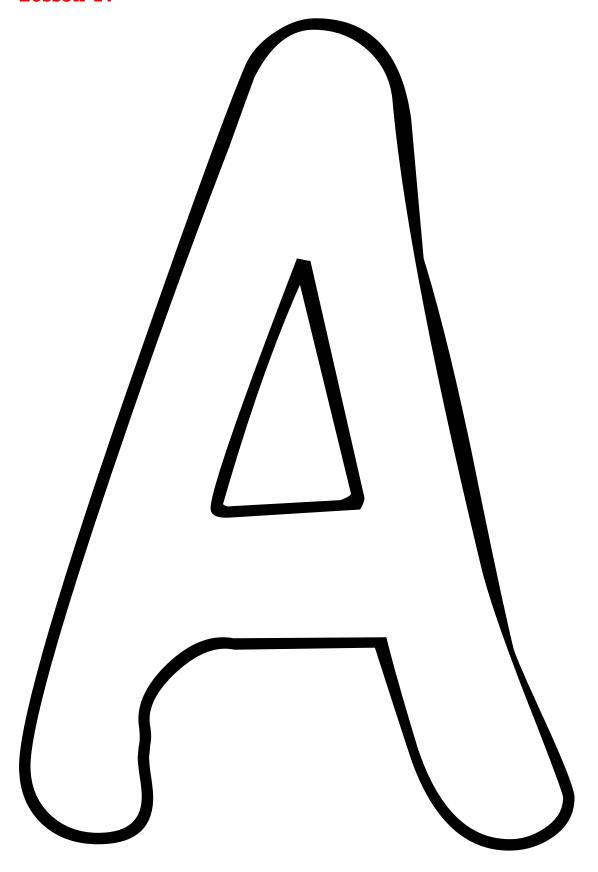
EP Preschool Printables **Lesson 14**

Here's another "C" word to color. What is the "C" word?



Use blue to color in the circle however you like.






19

EP Preschool Printables **Lesson 18**






Many animals, such as the apes in the picture above, live in the wild. All animals have special habitats where they like to live.

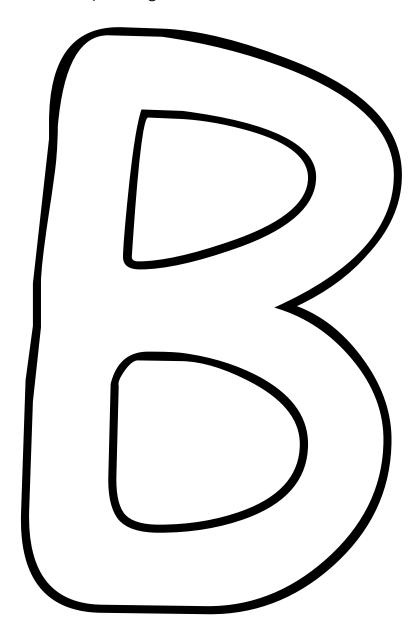
Lesson 18

Cut out the circles. Glue or tape the circles to the head to make ears, eyes, and nose. Here's an example.




Lesson 19

Trace the letter with your finger and then color it in blue. What does it say?



EP Preschool Printables Lesson 20


Sing the alphabet song. Practice the "C" sound. Find and mark each place you see an uppercase and lowercase letter C.



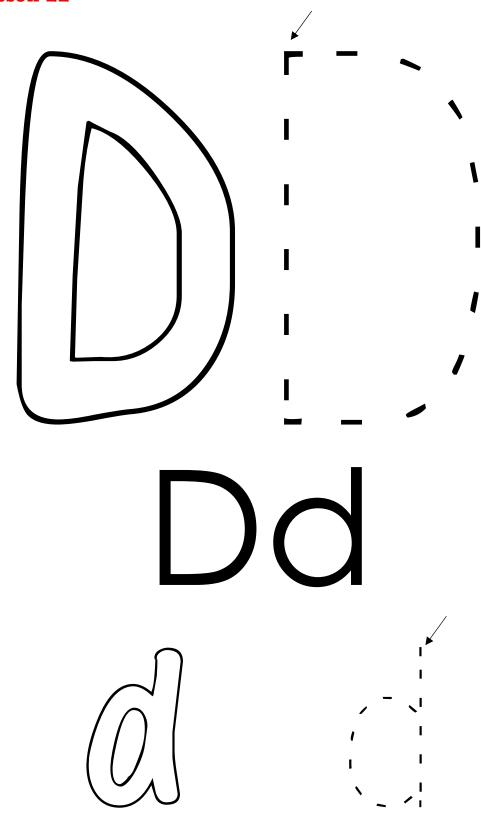
Caribou are also known as reindeer. They are found in the Arctic where it is very cold. Can you see what's on its head?

EP Preschool Printables Lesson 20

Use blue to trace the circles.









EP Preschool Printables **Lesson 22**

Find every letter D, uppercase or lowercase, and color them in. There are three to find.




Dd

Find the letters.





Dolphins live in the ocean. They have curved mouths that make them look friendly. They can be trained to do tricks.



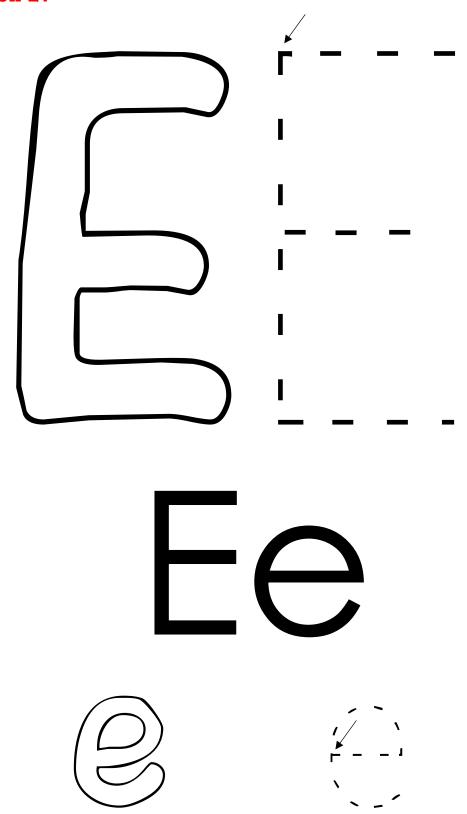
EP Preschool Printables Lesson 24

Cut out these circles and glue them together into a dog picture. What does the dog and the letter D say?



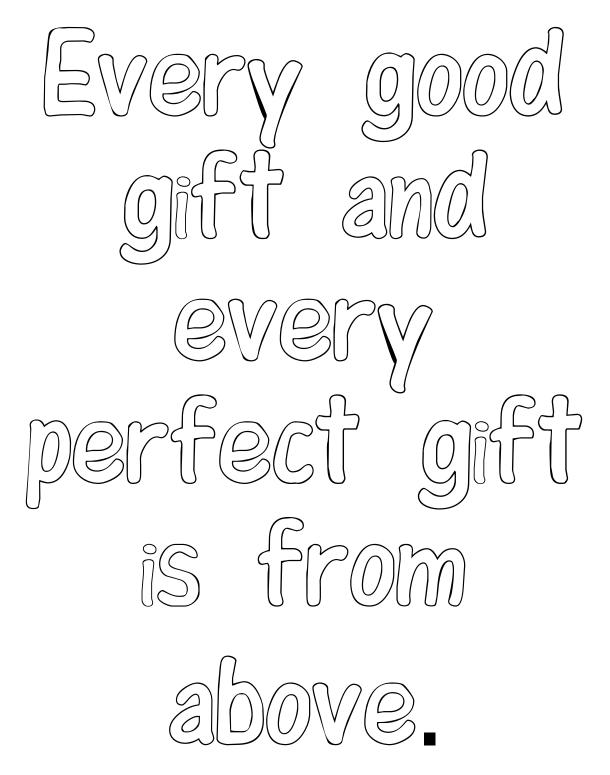


Elizabeth the Elephant



Lesson 28

Find every letter E, uppercase or lowercase, and color them in. There are seven to find.



Lesson 28


Trace each line. Start at the smiley face and draw down. Then pick up your pencil or crayon and jump up to the next smiley face.

\odot	\odot	\odot		\bigcirc	\odot
I	ı	1	1	I	1
1	I	I	I	I	1
I	I	I	I	I	ı
I	I	I	I	I	1
I	I	1	1	I	1
ı	1	1	1	1	ı

\odot	\bigcirc	\odot		\odot	\odot
ı	ı	1	1	1	1
I	I	1	I	I	I
1	I	1	I	I	ı
1	ı	1	1	ı	ı
1	ı	1	1	ı	ı
1	1	1	1	1	1


Lesson 29


Here are some eggs to cut out. First, decorate them. Then cut them out and hide them for each other to find. Why are we cutting out eggs? What sound do they start with? What letter does the word "egg" start with?



Lesson 31

Color the circles blue. Then cut out all of the circles and glue them onto a page to make a blue circle masterpiece! Maybe you'd like to draw more blue circles onto your artwork after you put these on.

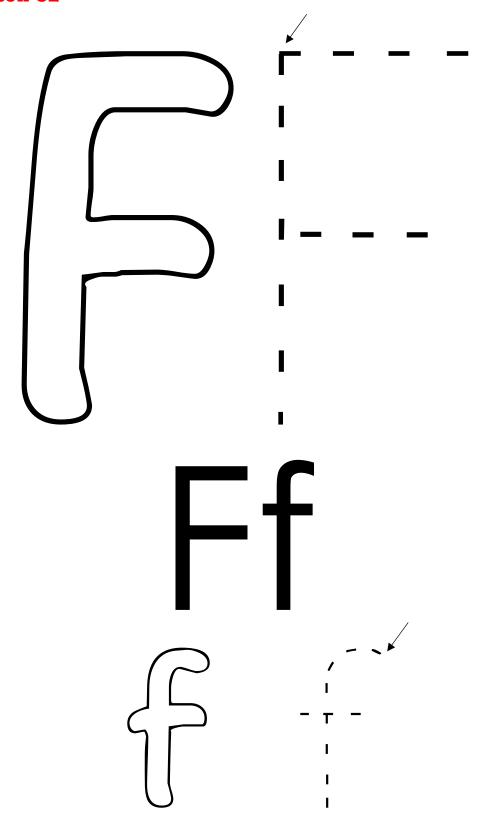


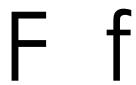


F f


Faith the Fish

Lesson 32





Find the letters.



Fish come in many shapes and sizes. They swim free in oceans, seas, lakes, and rivers. Have you ever gone fishing? Do you eat fried fish?

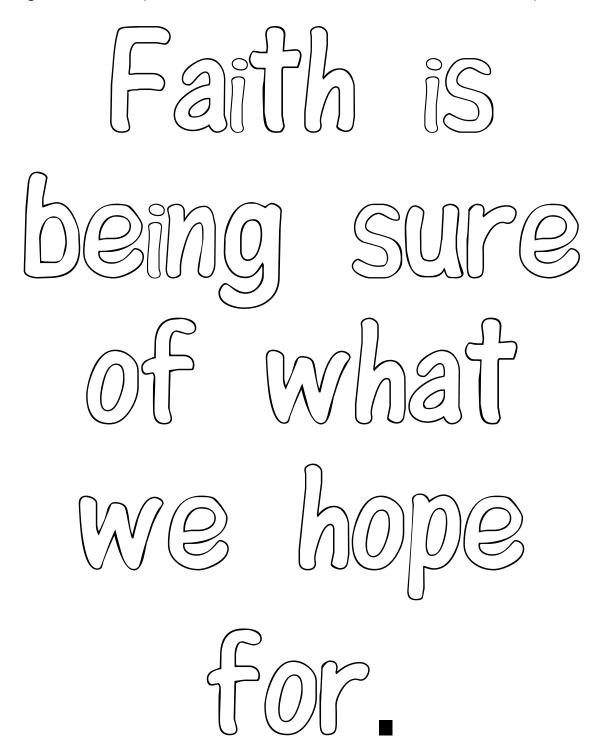
Lesson 34

Trace each line. Start at the smiley face and draw across. Then pick up your pencil or crayon and jump up to the next smiley face.

<u></u> -		 	-	_	 -	_	 		· -	-
<u></u> -		 			 _	_	 		. –	-
<u></u> -		 			 _	_	 		· –	_
⊕_		 			 _	_	 		-	-
<u></u> -		 			 _	_	 		. –	_
҈_		 			 _	_	 		· –	_
<u></u> -	_	 			 _	_	 	_		_
\bigcirc										

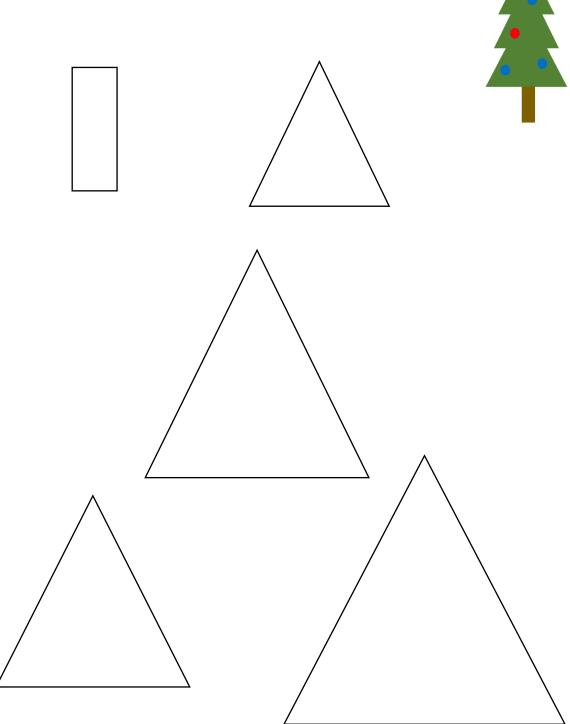
EP Preschool Printables **Lesson 35**

Find and color in every letter F that you find. There are three to find. Listen again to the story of Faith the Fish from Lesson 31. What does "F" say?




Lesson 37

Make a Christmas tree. Cut out the triangles. Glue them together to make a tree and then decorate it. You can use the circles if you like.



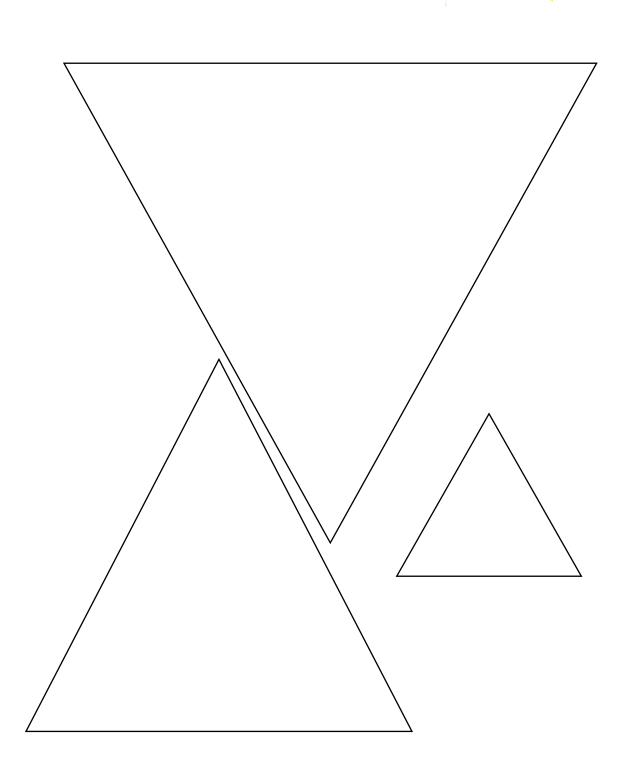
E e Find the letters.




African elephants are the largest land animals on Earth. They have bigger ears than Asian elephants.


Lesson 39

Make a triangle fish. You can decorate your fish. What letter does fish start with? What sound?





Lesson 41

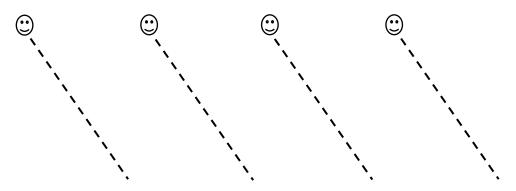


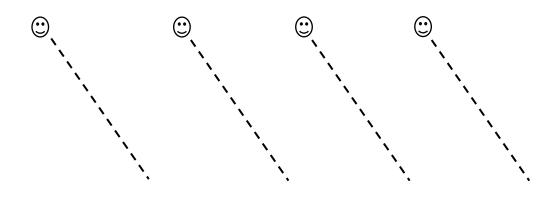
Greg the Goat

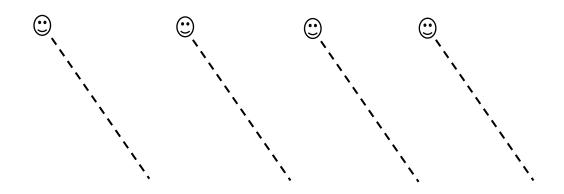
Give Thanks Milh a rateful heart For 600 is good and righteous.

Lesson 42

Trace each line. Start at the smiley face and draw down. Then pick up your pencil or crayon and jump up to the next smiley face.







G g
Find the letters.





Gazelles live in the grasslands. They live in groups and can move very fast. Gazelles have hooves on their feet.



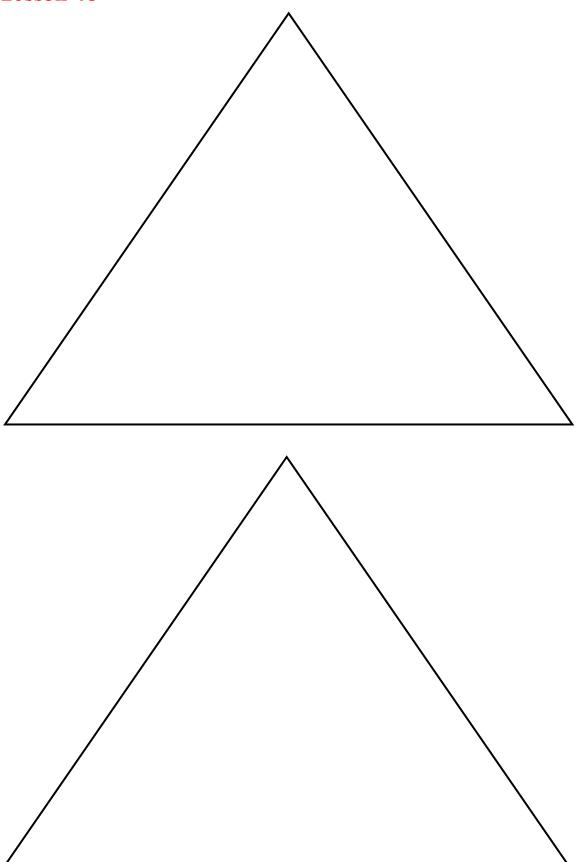
Lesson 44


Make a bunch of grapes. Draw circles to make grapes.





Lesson 45

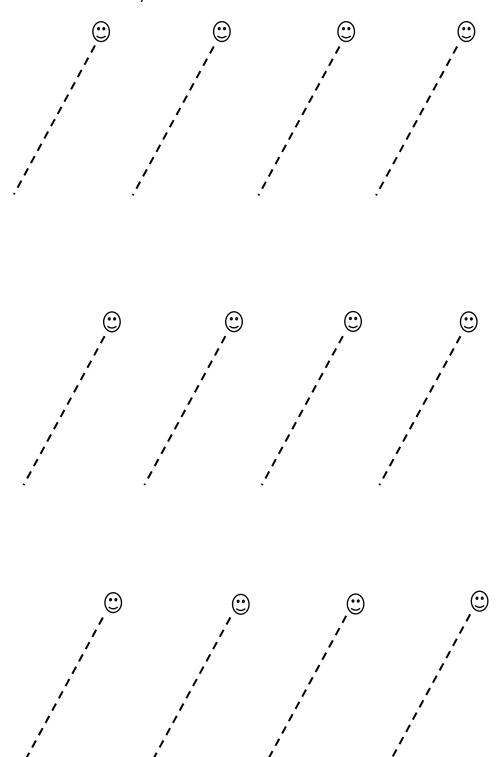


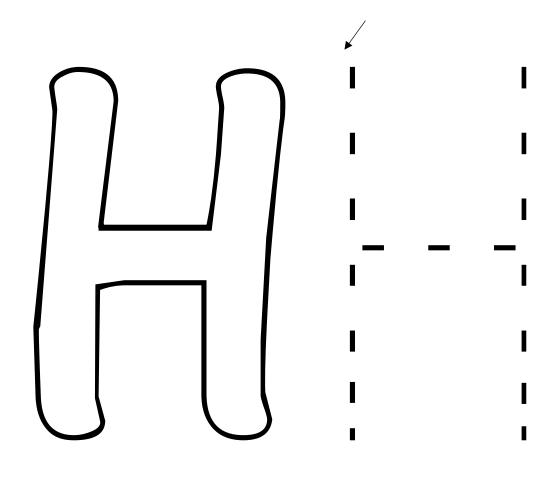


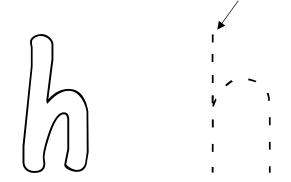
Harold the Hippo How beaufiful re the feet of those who ring the goo MS That The 1 OF Israel

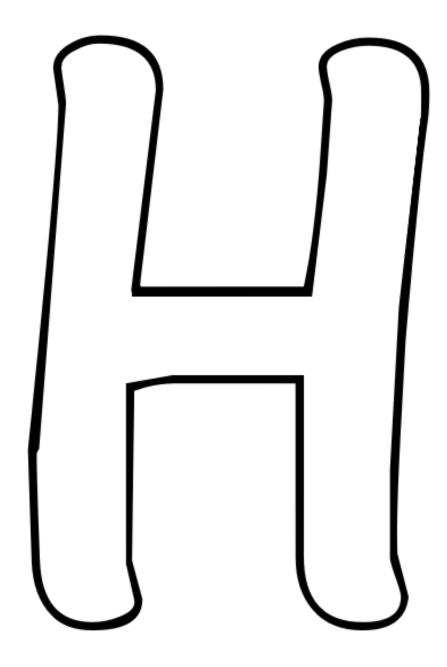
Lesson 47

Take a pencil or a crayon and start at the first smiley face in the top left. Draw down. Then pick up your hand and jump back up to the next smiley face next to it.







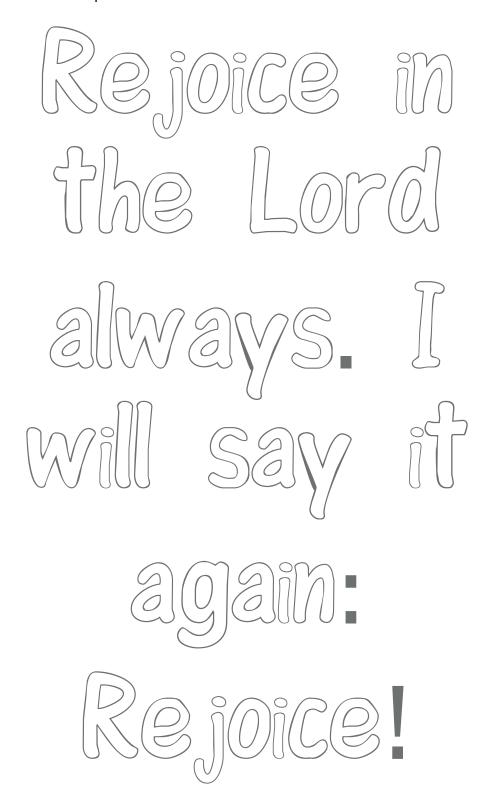


Lesson 51




EP Preschool Printables Lesson 52

Find the seven places where there is a Letter I and color them in.



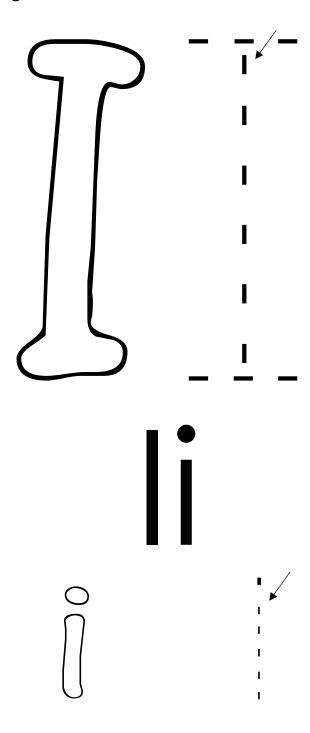
Lesson 52

Trace the circles starting at the smiley face in the top left and draw around the circle. Then move to the next circle. You can color the circles in with green and blue.



Lesson 53

Read the letters below. Then trace the dotted lines starting at the arrow. Make sure to go down first and then pick up your hand and jump to the top. For the capital letter, you will need one more jump to get to the bottom.



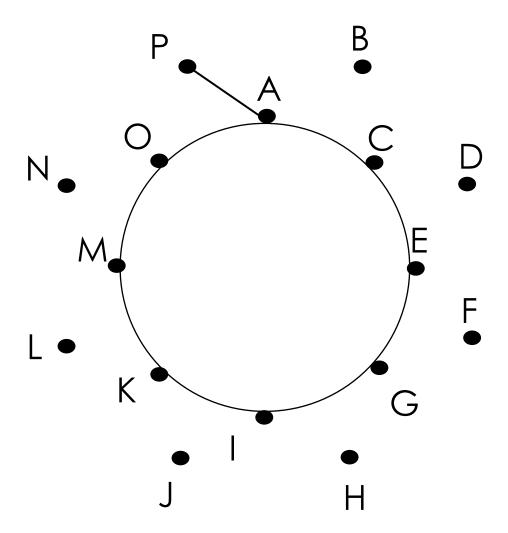


Find the letters.



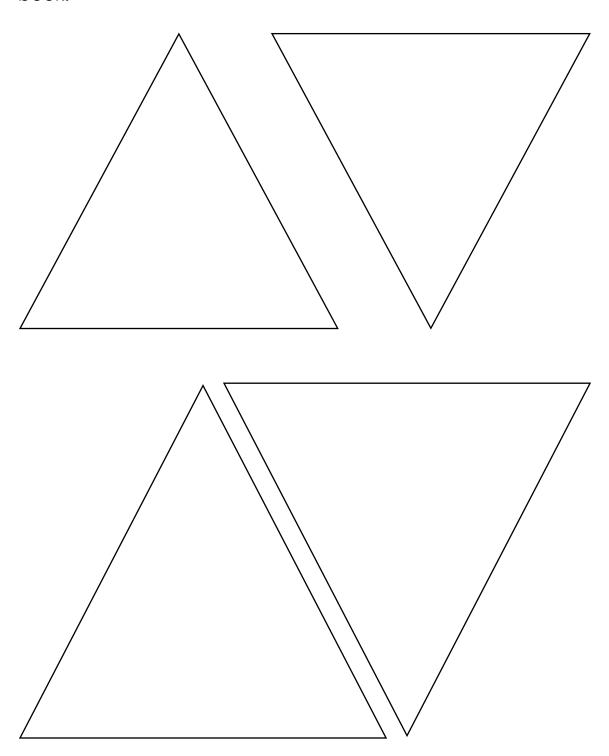
Iguanas are a type of lizard. Green iguanas live in the rain forest and eat leaves and fruit. They are excellent swimmers.

Connect the dots in the order of the alphabet.




EP Preschool Printables **Lesson 55**

Draw triangles on these triangles or just color them green and blue and cut them out. Staple them together to make a triangle book.



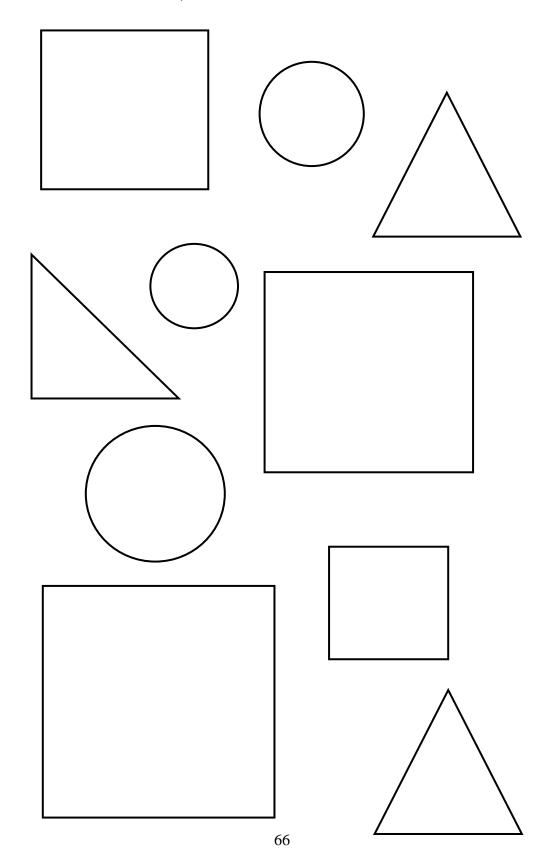


Find the letters.




Horses live in North America as well as in other continents. The hair on the back of their head is called a mane.

Find and color the squares.




Color the square red.






Lesson 60

Color the circles red, the squares blue, and the triangles green. Someone older can cut out the circle and then you can cut out the shapes and glue them on to make a wreath.




Lesson 61




John the Jaguar

The birth of Jesus Christ took place in just this way. His mother Mary had been engaged to Joseph.


EP Preschool Printables Lesson 62



Lesson 63




Find the letters.




Jellyfish live in the ocean. They journey along ocean currents. Some jellyfish use jets to move themselves in the water.

Lesson 64


Can you act out "J" words? Jiggle, jump, jolt, jumble, jerk. Color in these shapes, blue, red, and green. Build them together into a Jack-in-the-Box. The square is the box. The rectangle is the lid. The triangle is the body, and the circle is the head. Feel free to decorate!








Keith the Kangaroo



give thanks to the Lord. for He is good; For Mis lovingkindness is everlasting.

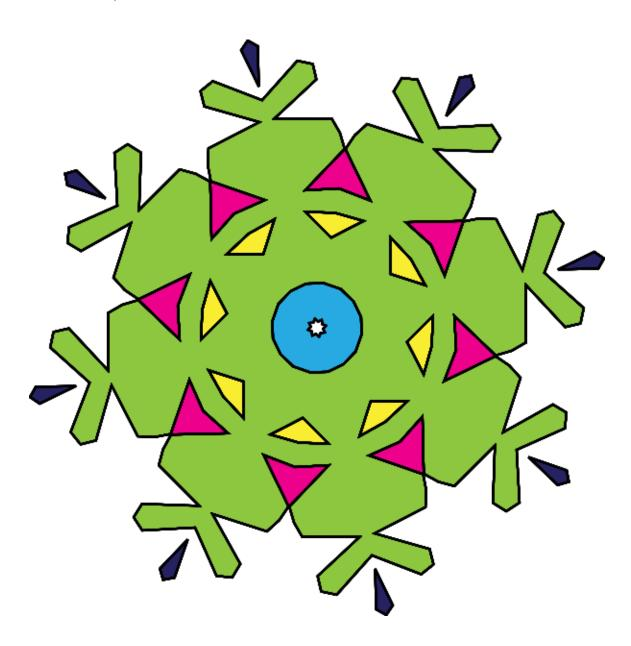
Lesson 68

Trace each line starting at the top left. Put your pencil or crayon on the smiley face. Trace the line. Then pick up your hand and move it to the next smiley face next to it.




Lesson 69

Here is a kaleidoscope. Cut around it as a circle. Then cut it in half each way to make four pieces. Connect them all at the center point with a brass fastener or with a paper clip by opening the paper clip on one end and poking it through and then folding it down. Spin the pieces of the kaleidoscope.




Lesson 70

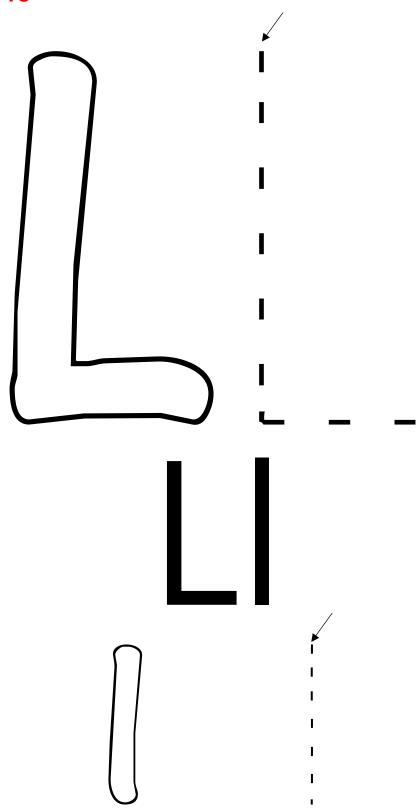
Listen again to the story of Keith the Kangaroo. It's found in Lesson 66. What letter does Keith's name start with? What sound does that make? Draw a circle, square, and triangle. Look at them and listen How many sides does a triangle have? Three. How many sides does a square have? Four. How many sides does a circle have? None! You can cut out the mom and baby kangaroo. Have a parent cut a slit for the pouch to slip the baby into from the back.



Lesson 71




Lee the Lion






Find the letters.



Llamas live in South America. They are used by people to carry loads. Llamas eat plants and don't need a lot of water.

Lesson 73

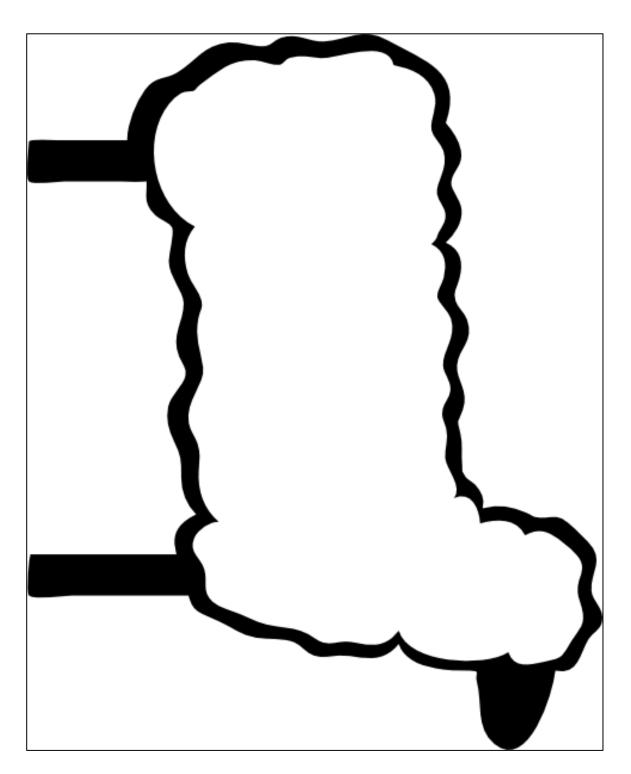
Trace the curves. Start with the one in the top left. Start at the smiley face and trace around. Then move to smiley face next to it.




ve the L God with of with a soul an with all strength.

EP Preschool Printables **Lesson 75**

You can cut out this lamb and glue on cotton balls.









Koalas live in Australia. Koalas snack on eucalyptus leaves which are poisonous, but koalas have a trick to eating them.



Lesson 80


Cut out the rectangles and lay them out or glue them together into the robot shape. I made the head a lighter color so you can give your robot a face!






Michelle the Monkey







Find the letters.



Manatees live in the ocean. They are slow swimmers. They move around in small groups. Manatees are mammals.

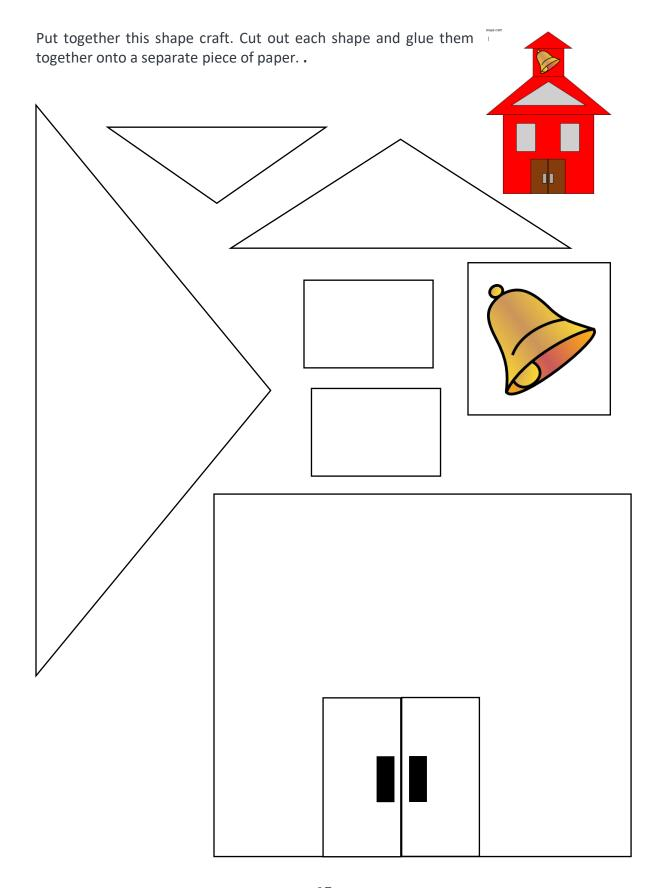
cell am the Lord's servant," Ma FMFilled."

Lesson 83

Trace each line. Start with the one in the top left corner. Start at the smiley face. Draw straight down and pick up your crayon or pencil when you get to the end of the dotted line and then jump up to the smiley face right next to it.


\odot	$\stackrel{\bigcirc}{\Box}$	$\stackrel{\bigcirc}{\Box}$			\odot
1	I	1	I	I	1
I	I	I	I	I	1
1	I	I	I	I	ı
ı	1	1	1	ı	ı
I	ı	1	1	ı	1
1	1	ı		ı	

1	1	1	I	I	I
I	I	1	I	I	I
I	I	1	I	I	I
ı	I	I	I	I	I
I	I	1	I	I	I
1	I	1	I	I	I
ı	ı	1	I	ı	1

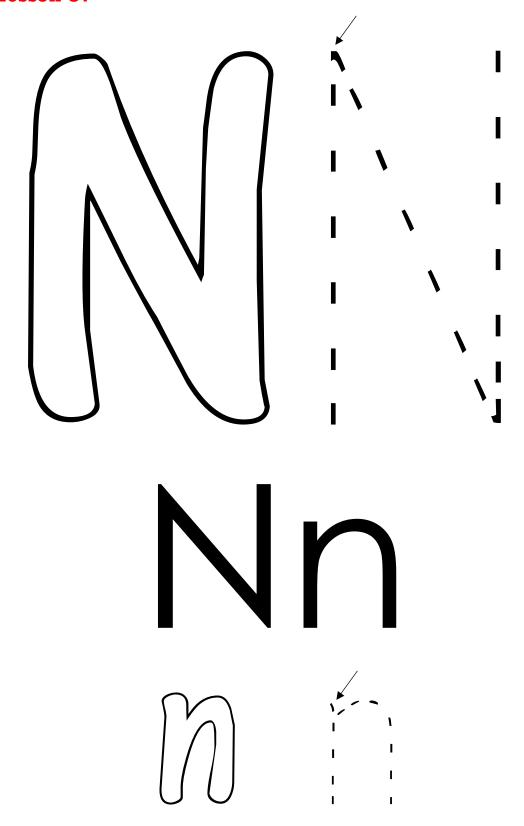


EP Preschool Printables **Lesson 85**

You can color this "M" in like a mountain. Leave the tips white, like a snow-topped mountain. Color the rest gray or green.








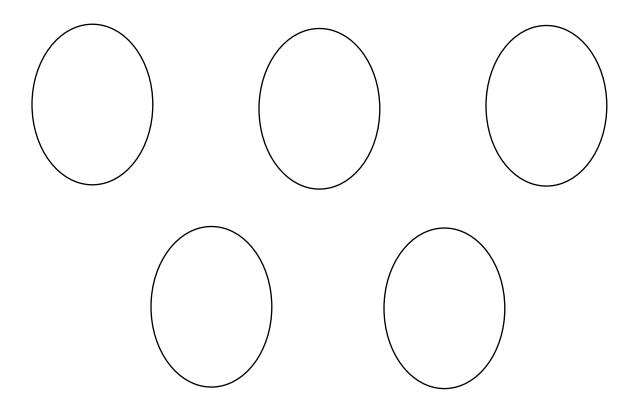
(2)(2)7 (W)


<u>©</u>)–	-	_	_	_	-	_	-	-	-	_	_	-	-	-	-	_	_
<u>©</u>)–	_	_	_	_	_	_	_	_	_	_	_	_	_	_	_	_	
<u>©</u>)–	_	_	_	_	_	_	_	_	_	_	_	_	_	_	_	_	_
<u>©</u>)_	_	_			_		_	_	_			_	_	_	_	_	
	_	_	_	_	_	_	_	_	_	_	_	_	_	_	_	_	_	
	_	_	_	_	_	_	_	_	_	_	_	_	_	_	_	_	_	
	_	_	_	_	_	_	_	_	_	_	_	_	_	_	_	_	_	_

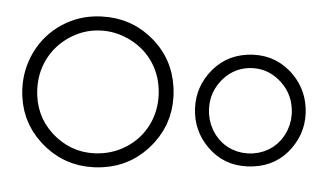


EP Preschool Printables **Lesson 90**


Go on a hunt for the Letter N. Can you find it around your house? What sound does it make? Listen again to the story of Nicole the Nuthatch. It is found in Lesson 86. Today you could make a nest. Take a paper bowl or a plastic bowl. If you want, you could paint it brown or glue on brown paper. You could also skip that part. Gather up nest materials and glue them onto your bowl. You could use grass, sticks, and leaves. You could also use yarn. Write an N on each egg and fill your nest.







Olivia the Octopus





Find the letters.



Giant river otters can be six feet long. They live in the Amazon. Mostly they eat fish for their food. Otters are mammals.


EP Preschool Printables
Lesson 93

Oh, give thanks to the Lord, for He

is good!


Lesson 93

Trace the circles starting at the smiley face in the top left and draw around the circle. Then move to the next circle. You can color the circles in with green and blue. The Letter O looks like a circle.




Lesson 94

Trace these lines. Start at the smiley face in the top left corner and draw down. Then jump up to the next one.




EP Preschool Printables Lesson 95

Draw on a face and eight legs. Or cut legs out of construction paper and glue them on if you like.



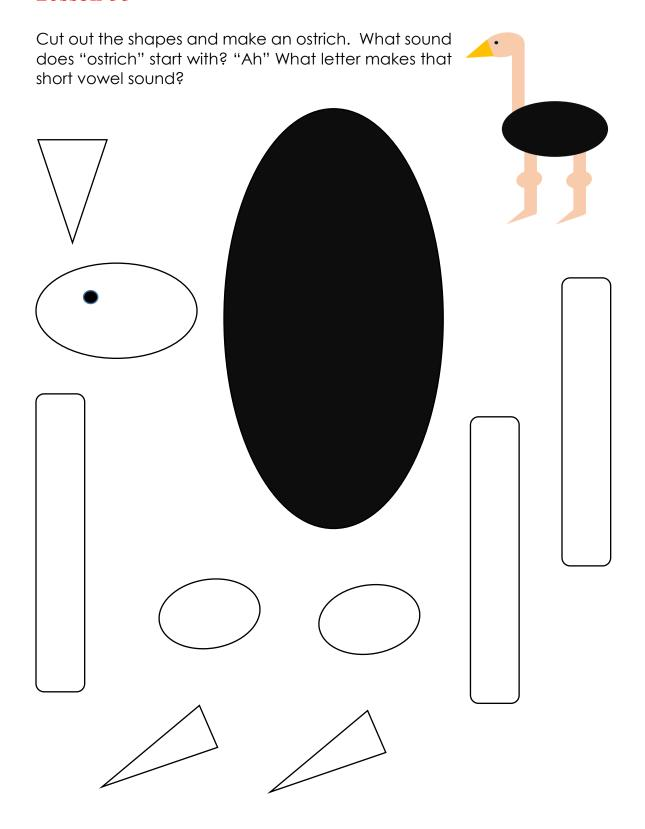
N n

Find the letters.




Narwhals are interesting ocean animals. They have two teeth.
One grows into a tusk, a pointy sword coming from its mouth.

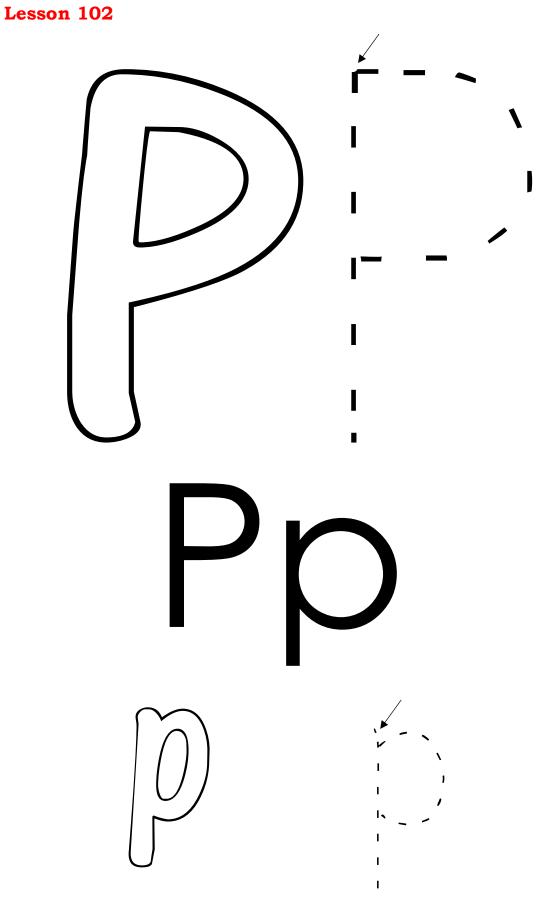
Lesson 99



EP Preschool Printables **Lesson 99**

This page is blank for the cutting activity on the other side.











Giant pandas' place is in China. People pick them out by their color, but they are born white. Pandas pick bamboo to eat.

Praise him with lute and harp! Praise him with strings

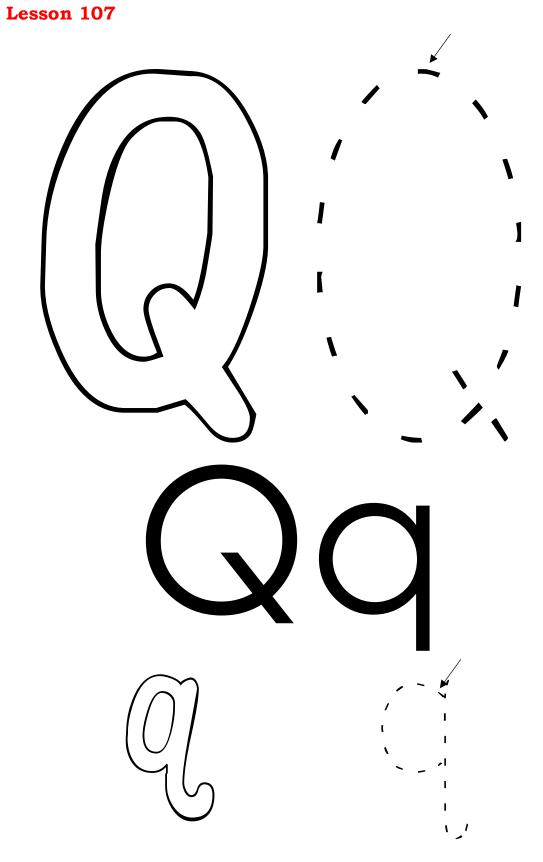
Lesson 104

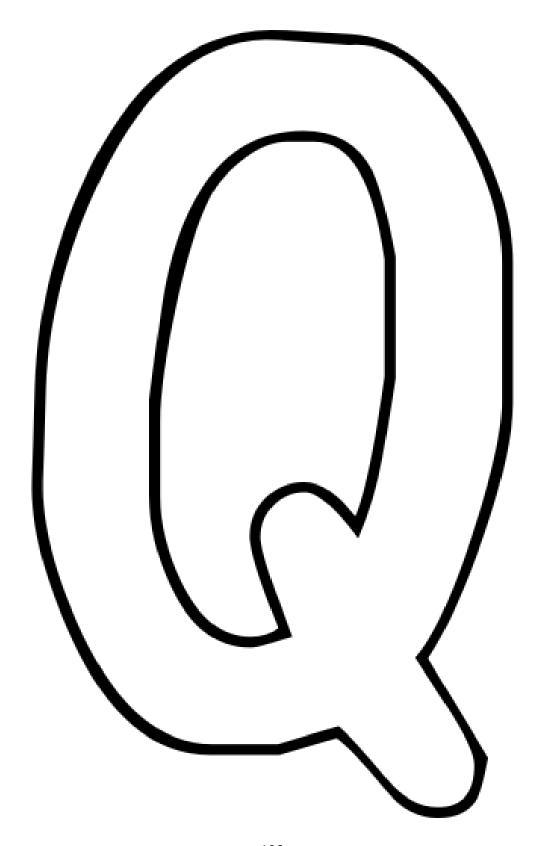
Trace the lines to practice your writing. Start with the smiley face in the top left corner. Draw down along the dotted line. Then pick up your pencil or crayon and move to the next one over. Always start at the top of the line.












Lesson 108

Trace around the circles with a pencil or crayon. Start with the one in the top left. Then move to the one next to it. Listen to the story of Queenie the Bee in Lesson 106.





Quit before The quarrel breaks out. Quietly work with your hamas.

Lesson 111

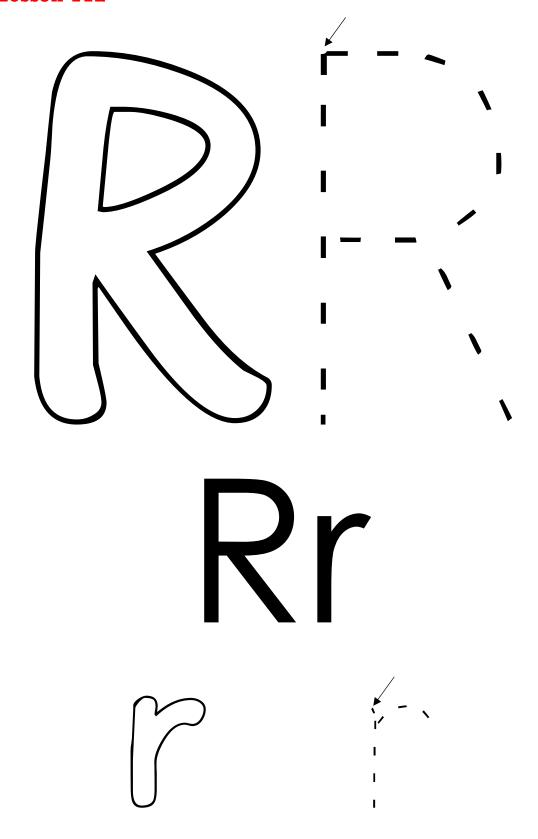
You can put together a quilt. Here's a picture of a quilt. It's a blanket made out of squares or other shapes all put together. You can color in these shapes and cut them out and glue them onto another piece of paper to make your own unique quilt. You can also make your own shapes to use.







Robert the Rabbit Lesson 112




Rr

Find the letters.



Racoons live all over, and they eat almost anything. After dark they use their front paws to grab the food they find.

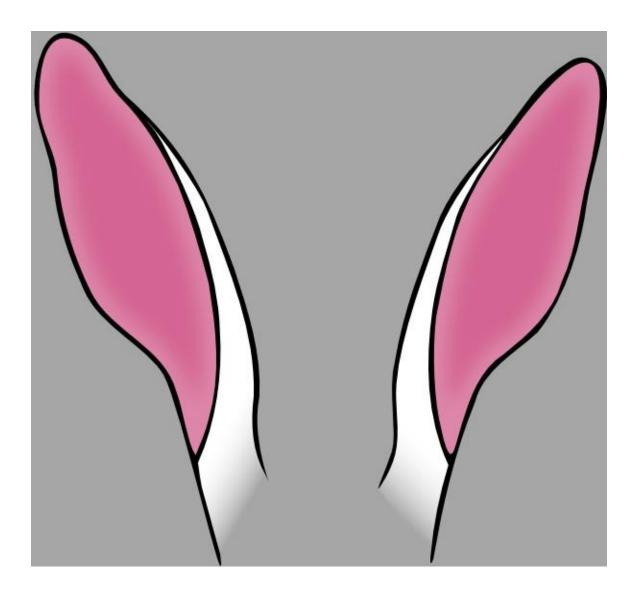
EP Preschool Printables **Lesson 113**



Remember the Wonders he has performed, his miracles, and the ruling he has given.

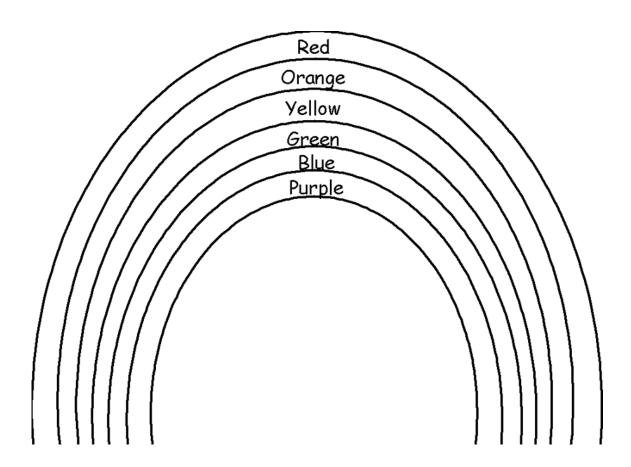
EP Preschool Printables **Lesson 115**

Cut out this square. Then cut a plain piece of paper in half longways. Attach the two strips together with tape or a stapler. Fit it to your head and then close the circle with tape or a stapler. Then attach the rabbit ears and wear then on your head. You can act out the story of Robert the Rabbit wearing your rabbit ears.



Lesson 117

Color this rainbow. The colors in every rainbow go in a special order. It's labeled on the rainbow. It would be easiest, I think, to color up and down along each lane. You don't have to fill in every space, just show the colors in each part. Maybe you could color one side and whoever is working with you could color the other side and you could meet in the middle.








One type of quail lives a quiet life in California. The male can be quite beautiful with a feather plume on his head.

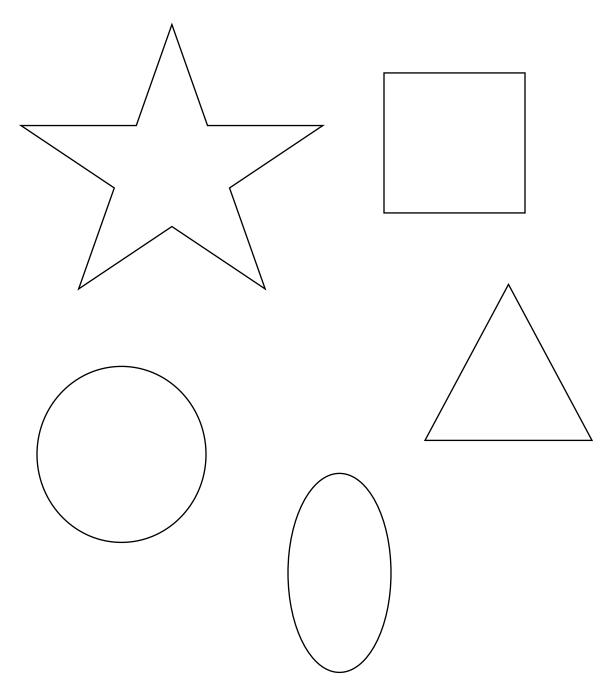
Lesson 119


Color the inside star in the shape below and then cut out the big star. It might be best to have a parent or older sibling cut around the inside star. You'll end up with two stars. Hold onto the smaller star for tomorrow.



Lesson 120


Color the shapes. Cut out the shapes. Then you can tape yarn onto each point of the star. One piece will be to hang the star. The others can all hang down the other way and can each have a shape attached. Then glue your star from Lesson 119 onto the back of this star.





SS

Sammy the Snake




SS

Find the letters.




Skunks live in North America. They are known for their smell which they shoot in defense. The scent is strong and awful.





Things above, earthly

Cut out this rectangle. Fold it into thirds with the cover on front. In each section on the inside, draw one of the S-sound shapes: circle, star, square.

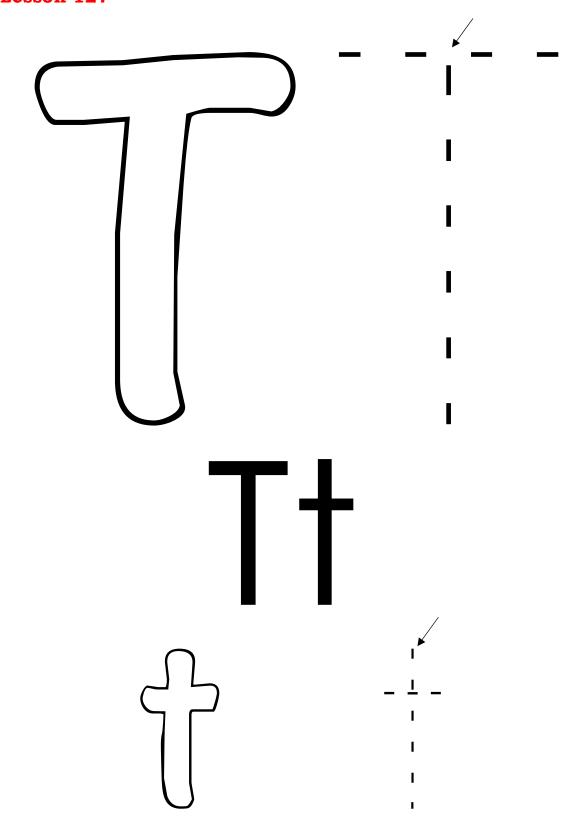


Lesson 126

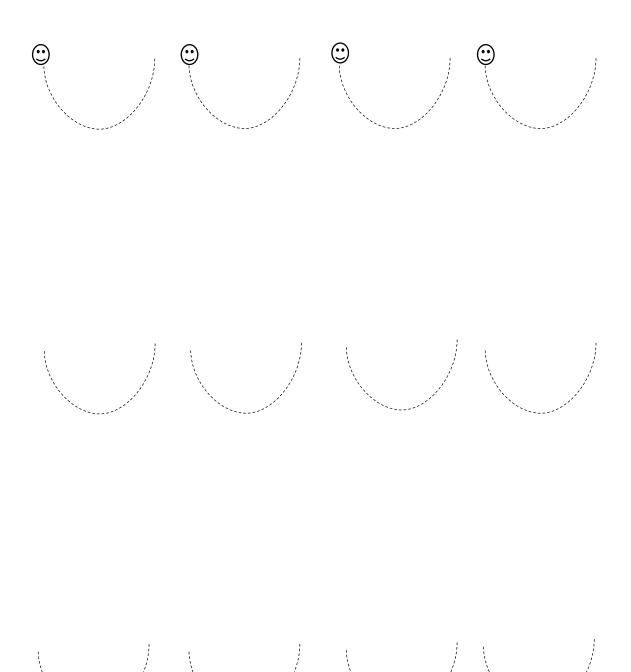




Timothy the Turtle

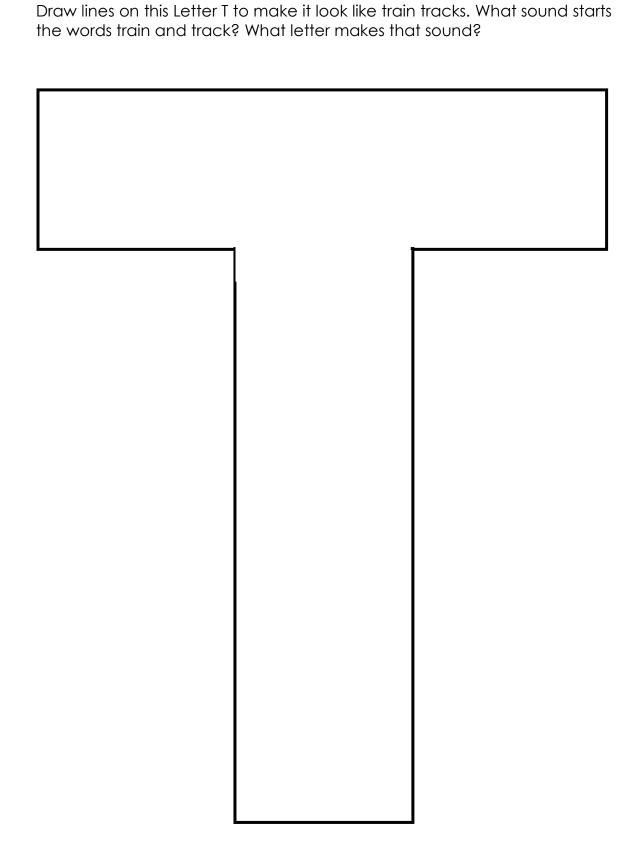



EP Preschool Printables Lesson 128




Trust in the Lord with all your heart.

EP Preschool Printables **Lesson 130**






Lesson 132

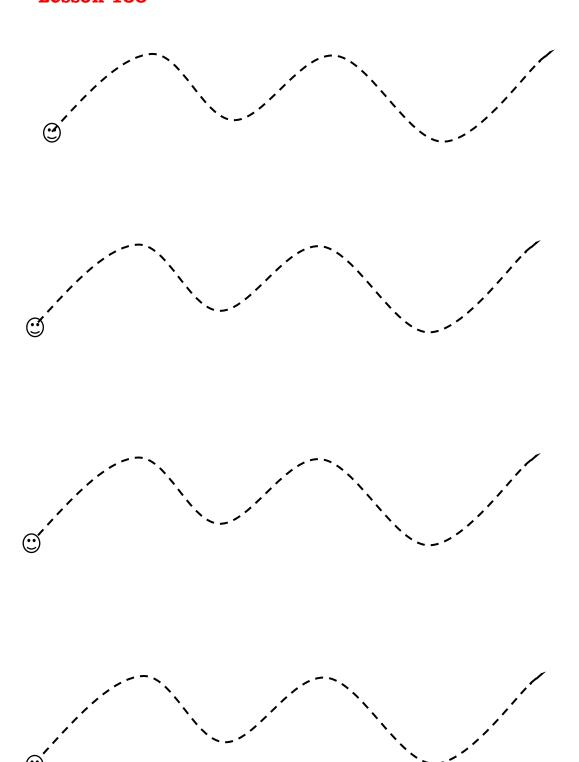


U


Find the letters.



Some squirrels live up in trees, and some squirrels live under ground. They have four front teeth. They like to eat nuts.




Umfolding y words give light; if gi understanding. Umsearchable





Find the letters.

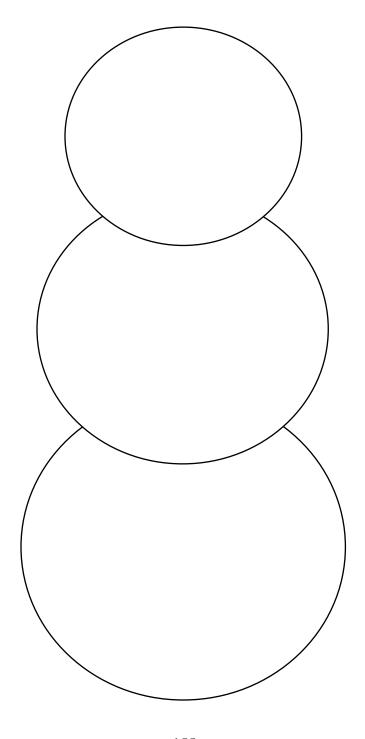


Tigers live in Asia. They are the largest kind of cat. They are targets for hunters. Tigers have a lot of strength.


EP Preschool Printables

Lesson 137

Here is a snowman. Can you draw a square on his head and turn it into a hat? Can you draw circles on his face for eyes? Can you draw a triangle on his face for his nose? Then you can draw on arms, buttons, scarf, or whatever you like.










Find the letters.




Wolves live in the Northern Hemisphere, but there are areas in which they have not survived because they are killed.




Victory esus! The is alive an active, eve aiviaing and spirit.

EP Preschool Printables **Lesson 145**


Turn this Letter V into a vase or a volcano. To make it a vase, color blue between the lines on the inside and then draw stems and flowers coming out of the water. To make a volcano, color brown down outside of the Letter V on both sides. Then make orange and red lava in the middle and spurting out the top.



Lesson 146



William the Walrus

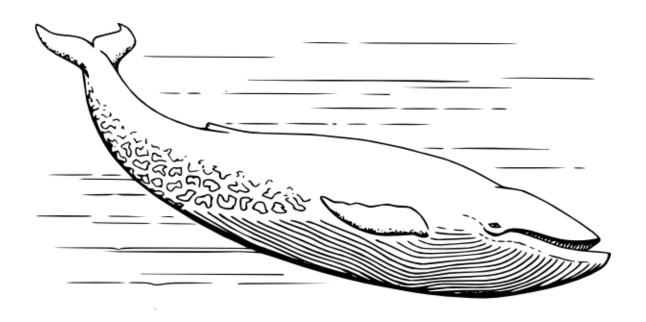



Withem I am afraid, I will Trust im You. always be with


me.

EP Preschool Printables **Lesson 149**

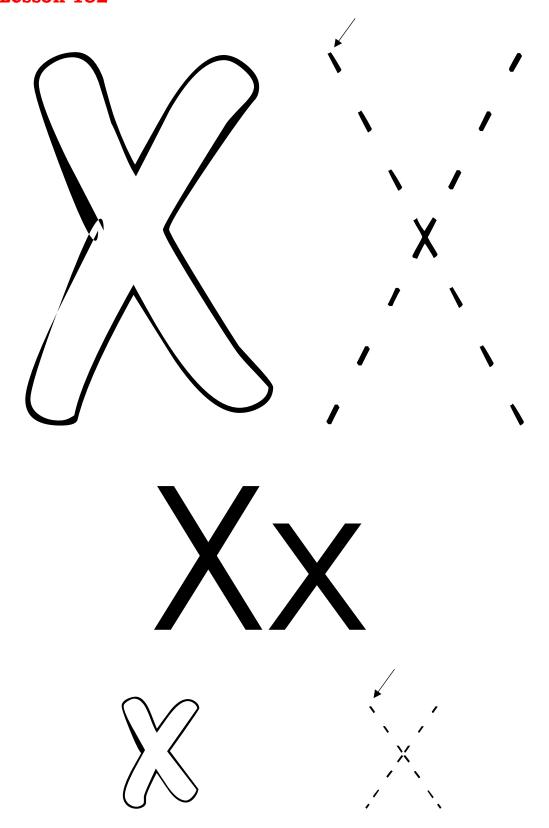
\odot	<u></u>	$\stackrel{\bigcirc}{\Box}$		$\stackrel{\bigcirc}{\hookrightarrow}$	\odot
I	I	I	I	ı	1
I	I	1	1	I	1
ı	I	I	I	I	I
1	I	1	1	I	1
1	1	1	1	ı	1
ı	Ī	Ī	ı	ı	ı
1	I	1	ı	ı	ı
I	I	I	I	I	I
I	I	1	1	I	1
ı	I	I	I	I	I
ı	ı	1	1	I	ı
ı	ı	1	1	I	ı







Xavier
the
X-ray Fish



I will exalt you, O God! Excellent is our name! You existed hefore a W/017/01/5_



Find the letters.




The lynx live in northern forests. They have extra thick fur coats to keep them warm. Some lynx are in danger of going extinct.


EP Preschool Printables

Lesson 154

<u></u>)–	_	-	-	_	-	-	_	-	-	-	-	-	-	-	-	-	_
<u>@</u>)–	_	_	_	_	_	_	_	_	_	_	_	_	_	_	_	_	_
<u>@</u>)–	_	_	_	_	_	_	_	_	_	_	_	_	_	_	_	_	_
<u></u>)_	_	_	_	_	_	_	_	_	_	_	_	_	_	_	_	_	_
	_	_	_	_	_	_	_	_	_	_	_	_	_	_	_	_	_	_
	_	_	_	_	_	_	_	_	_	_	_	_	_	_	_	_	_	_
	_	_	_	_	_	_	_	_	_	_	_	_	_	_	_	_	_	_
	_	_	_		_	_	_	_		_	_	_	_	_		_		






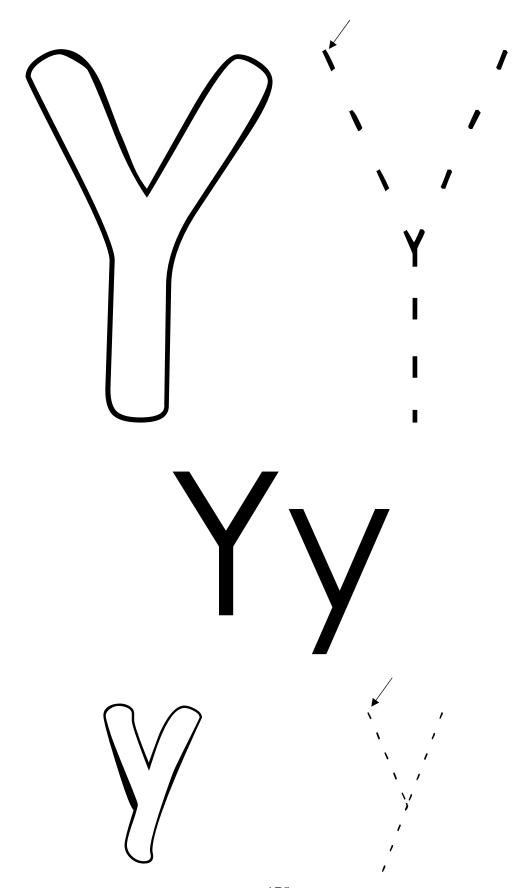


Blue whales live underwater. They weigh as much as 100 cars. In one day they can swallow about two cars' worth of krill. Their underside is white.

Lesson 161



Yolanda the Yak








The platypus is an interesting animal. They swim gracefully, but walk awkwardly on land. They lay eggs on land.

Lesson 163

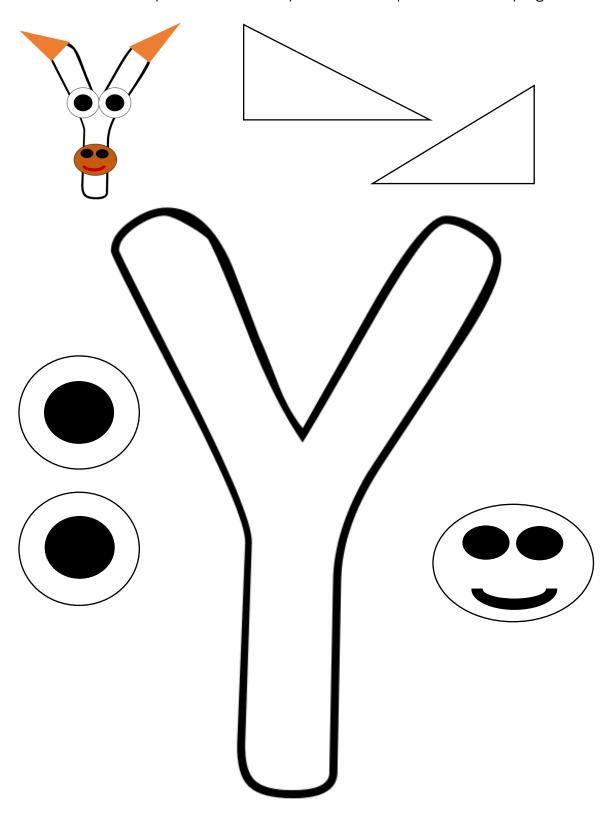



You, Jesus, are the same yesterday, today, and forever

EP Preschool Printables

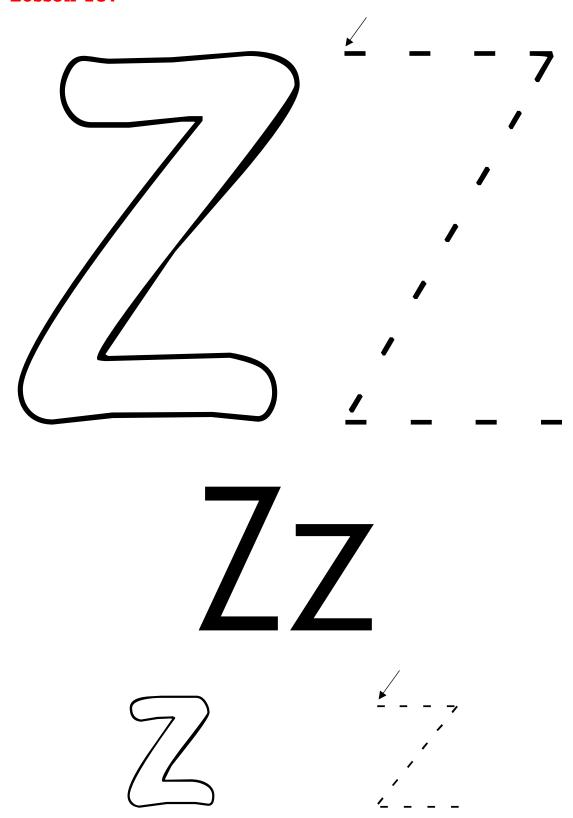
Lesson 166

Sing the alphabet song. Listen again to Yolanda's story found in Lesson 161. Cut out these shapes and make a yak! What shapes are on this page?






Zoe the Zebra Lesson 167



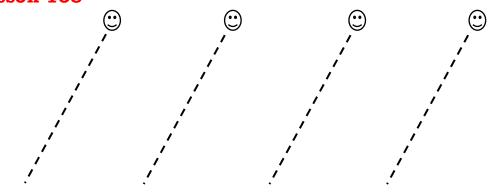
Zz

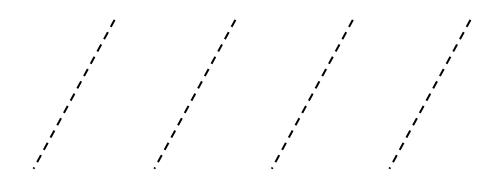
Find the letters.

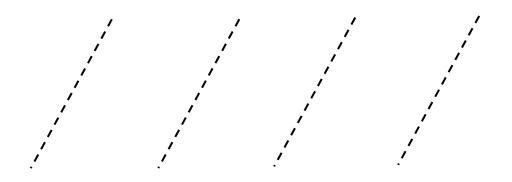


Zebras live in Africa. They graze on grass. Each zebra has its own pattern of crazy stripes that confuse its enemies.

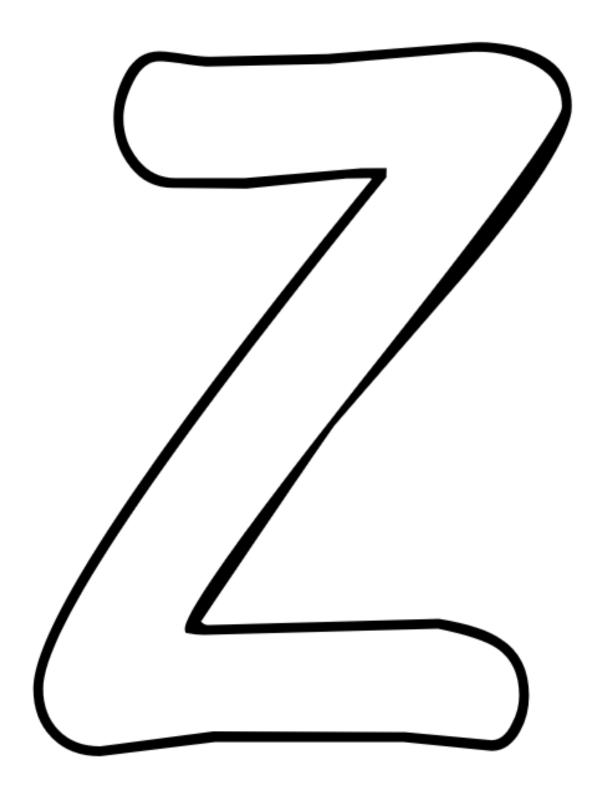
EP Preschool Printables Lesson 168







Zeal for My house in Zion burns in Me.



EP Preschool Printables

Lesson 171

Roll a die; when you land on a letter, say its name, sound, and a word that begins with that letter. Make a mark or a post-it note to keep your spot.

